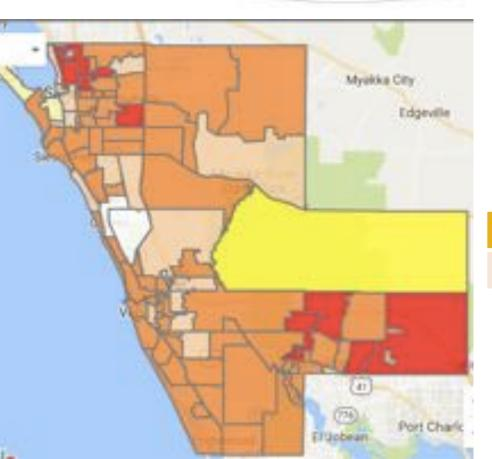
SRQ Media Group: Where The Votes Are

August 30, 2016 Primary Election

Turnout

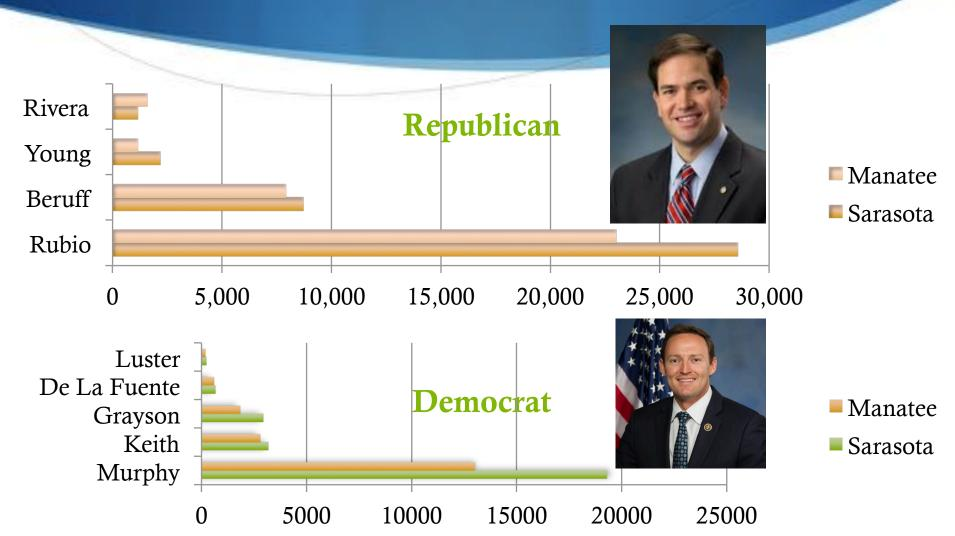


◆ Turnout in rural areas and in central Sarasota County was higher than in cities.

Early	Mail	Polls
9785	37385	29493

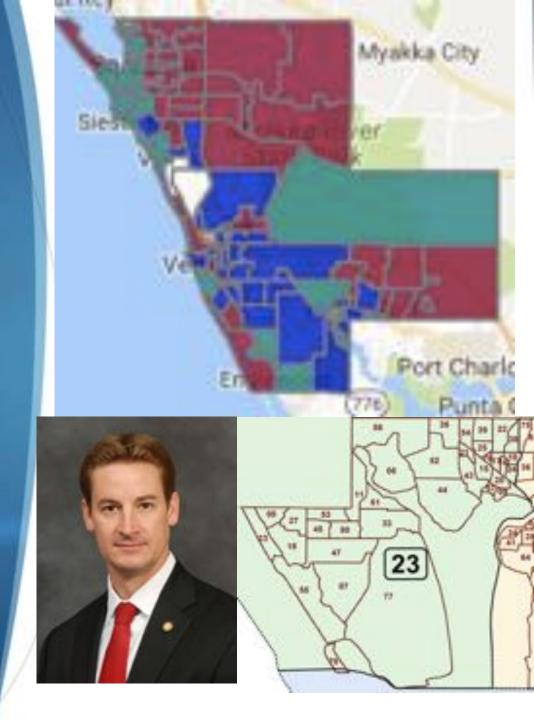
US Senate

Rubio easily beat Beruff on Gulf Coast home turf. He also beat Murphy in terms of raw turnout. (totals shown Sarasota and Manatee)

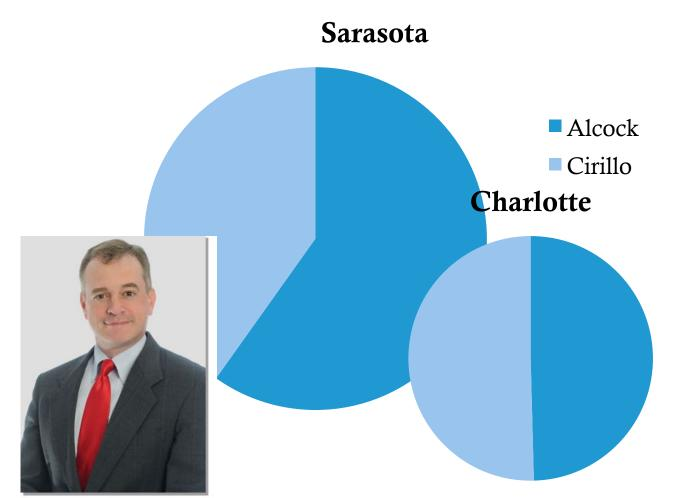


State Senate District 23 - R

Greg Steube placed first or second place in all but 33 out of 137 precincts. Other candidates had more concentrated support. Doug Holder did well in state House district 74, similar to his old district. Patterson did well in 70, 72.



The best news for Frank Alcock is more people voted for him than did for Greg Steube (17,118 to 15382). But he showed a weakness in the southern part of the district, even losing Charlotte to Cirillo in the primary.

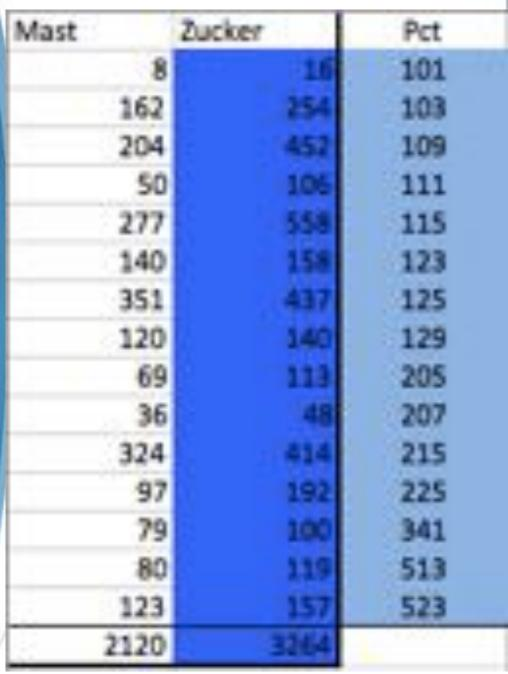


State Senate District 23 - I

Sarasota School Board

Caroline Zucker won every single precinct where registered Democrats outnumbered Republicans. Mast did best in conservative bastions like Venice and Englewood.





US House 16 & State House 70

Vern Buchanan won more than 22,000 more votes than Jan Schneider, and got more votes than her in 11 Democratic precincts.

Newton lost Sarasota and Manatee, but could win the race with Pinellas votes alone

	House	16 - R	House 16 - D				
Pct	Buchanan	Satcher	King	Schneider			
205	74	16	17	73			
125	260	59	48	165			
207	208	58	55	127			
217	249	84	60	241			
221	349	47	80	295			

	Czaia	Fiori	Newton
Pinellas	1008	1852	7389
Manatee	895	500	639
Sarasota	363	389	381

State House Districts 72 & 73

Miller performed well in Democratic districts, and got more votes in the district than, by comparison, Democrat Frank Alcock. More Reps voted than Dems for state seats.



Gruters lost to Vernon in Manatee, but kept the margin close enough he could win the nomination by taking every precinct in Sarasota.

FL Hous	se 73 - R
Gruters	Vernon
279	138
138	113
656	346
137	106
678	451
1888	1154

Manatee School Board

The School Board race in District 1 showed scattered support and a lot of room for growth for Messenger and Viltz. But Miner had a solid night, and Servia must find a way to get supporters from him to compete.

30	=	School	Board 1		School Board	/3	
Balley		Messenger	Schalch		Conoley	Miner	Servia
		336		303		100	W)
	100		54				353
	67		S 137	83			110
8		80		64		10000	
	251		210				
	90		128	110			
	261		274		186		
4	183		192		105		
	77			133			23.8
	284			345			5.70
	75		99		65		151
	133		183				350
	39			1 N	59		
	227			335	156		
	168		203		124		-
	337		17	359			61.9
	31	37	37				-43
	100	140		303	73	223	130
	55	72	Al al	60	50	126	- 1
	140	13	19		28	268	
	132		116	104	67	232	
	218	57	37		46	200	
		120	96	99	78		
	195	163	128		93	332	367
1	112	66		/ 23	37	239	1119
	152	130	158	795	79	340	
	211		181	224	115	399	5073
	194	306	194		119		
	100	7 44			67	1	13.7

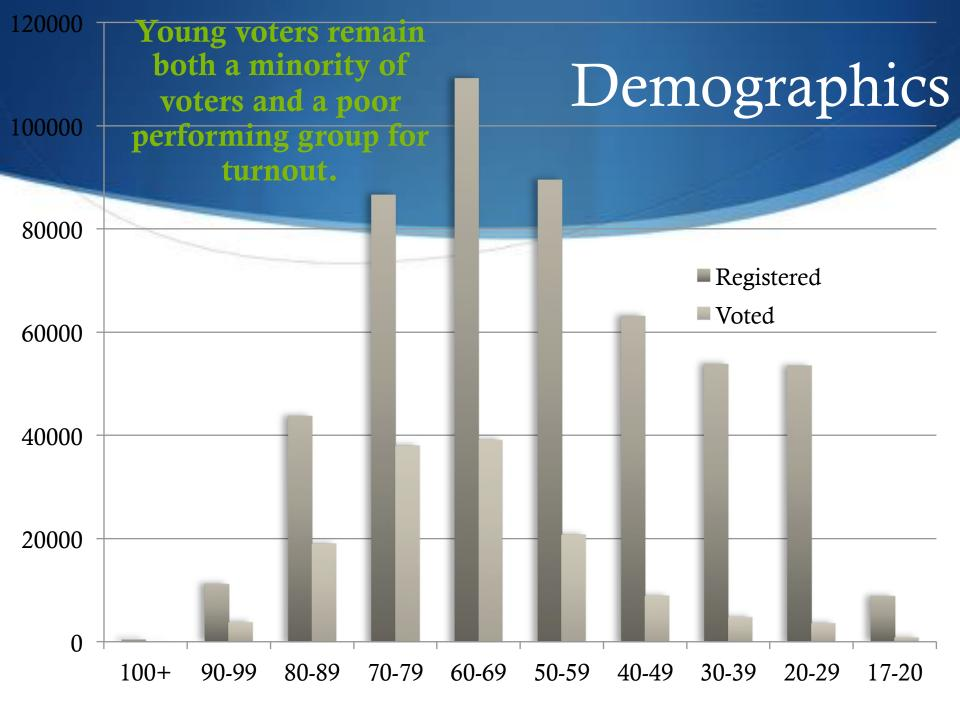
County Commission

• Moran, Trace and Baugh all dominated through most of their respective constituencies, even while facing opponents who clearly had a base of support.



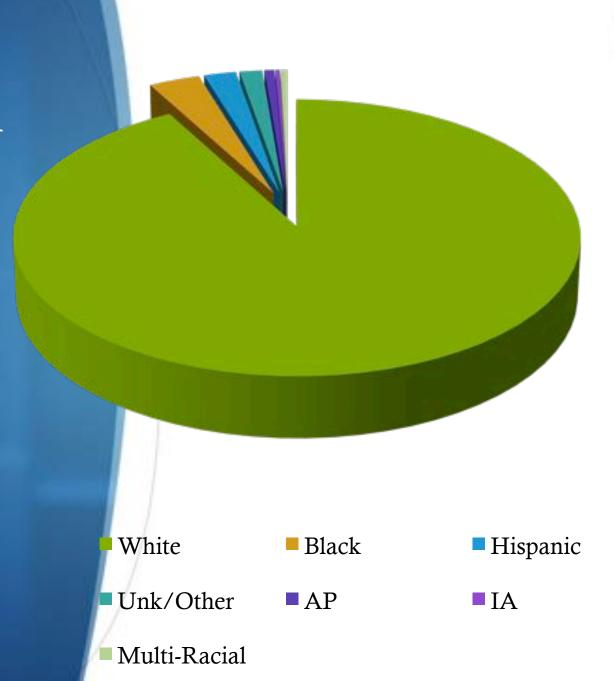






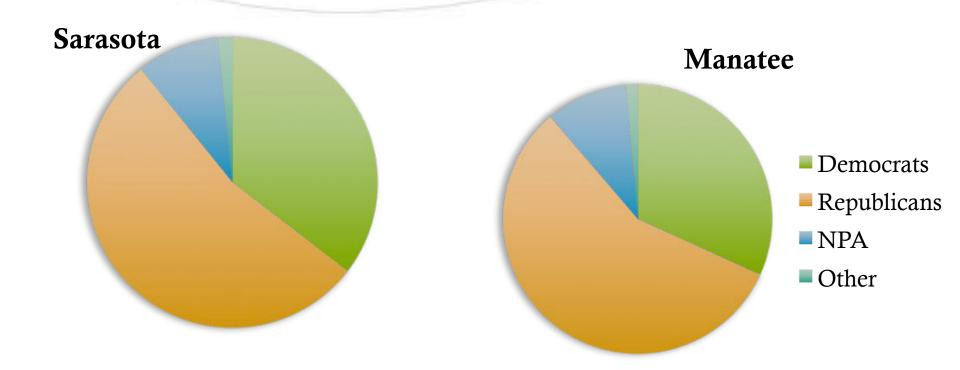
Race Breakdown

Minority turnout was slightly higher in Manatee than Sarasota among all groups but Hispanics. Of note, registered Hispanics in Sarasota now outnumber black voters. But white voters continue to be an outsized portion of the electorate.



Partisan Breakdown

Enthusiasm seemed higher on the Gulf Coast for Republicans than for Democrats. The demographics clearly favored the GOP



Party Demographics

Young voter registration skews Democratic and black and Hispanic registration goes heavily that way, but Republicans dominate by winning the demographic groups who turns out.

		Republicans	k			Democrats	
	Registered	Voted	Turnout		Registered	Voted	Turnout
100+	182	16	8.79%	100+	137	17	12.41%
90-99	3809	1275	33.47%	90-99	2620	960	36.64%
80-89	14343	6674	46.53%	80-89	8793	3895	44.30%
70-79	25962	12370	47.65%	70-79	15608	7463	47.82%
60-69	27534	10727	38.96%	60-69	20539	8118	39.52%
50-59	22175	5814	26.22%	50-59	14473	3464	23.93%
40-49	13624	2311	16.96%	40-49	9528	1421	14.91%
30-39	9304	977	10.50%	30-39	8834	820	9.28%
20-29	8953	680	7.60%	20-29	9055	703	7.76%
17-20	1331	118	8.87%	17-20	1383	117	8.46%

	- 9	Sarasota Count	ty			Republicans.		Al-		Democrats	
	Registered	Voted	Turnout		Registered	Voted	Turnout	A	Registered	Voted	Turnout
Democrats	90970	26978	29.66%		AHDIIIIII'						
Republicans	127221	40962	32.20%		A						
NFA	68112	6991	10.26%		A						
Other	9276	1211	13.06%		A						
Total	295579	76142	25.76%								
100+	356	36	10.11%	100+	182	16	8.79%	100+	137	17	12.41%
90-99	7543	2434	32.27%	90-99	3809		33.47%	90-99	2620	960	36.64%
80-89	28049	11633	41.47%	80-89	14343	6674	46.5398	80-89	8793	3895	44.30%
70-79	52972	22205	41.92%	70-79	25962	12370	47.65%	70-79	15608	7463	47.82%
60-69	62844	21160	33.67%	60-69	27534	50727	38.96%	60-69	20539	8118	39.52%
50-59	48895	10346	21.16%	50-59	22175	5814	26.22%	50-59	14473	3464	23.93%
40-49	33182	4311	12.99%	40-49	13624	2311	16.96%	40-49	9528	1421	14.91%
30-39	29162	2172	7.53%	30-39	9304	977	10.50%	30-39	8834	820	9.28%
20-29	29012	1622	5.59%	20-29	8953	680	7.60%	20-29	9055	709	7.76%
17-20	4564	273	5.98%	17-20	1331	228	1.87%	17-20	1383	117	8.46%
White	261905	71299	27.22%	White	120807	39579	32.76%	White	74904	24181	32.28%
Black	9832	1518	15.44%	Stack	511	72	14.09%	Black	7663	1383	18.05%
Hispanic	10442	1237		Mispanic	2308	441	19.11%	Hispanic	4509	622	13.79%
Unk/Other	8405	1381	16,43%	Unk/Other	2110	563	26.68%	Unk/Other	2278	521	22.87%
AP	3008			AP	914	177	19.37%	AP	884	140	15.84%
M.	936	187	19.98%	IA	356	94	26.40%	LA.	304	71	23.36%
Multi-Racial	1051	125	11.89%	Multi-Racial	215	36	36.74%	Multi-Racial	428	60	14.029
Male	132342	33630	25.41%	Male	60610	19955	31.93%	Male	35159	10279	29.249
Female	156204	41501	26.57%	Female	64778	21188	32.71%	Female	53949	56325	30.259
Unidentified	The second secon		ALC: UNKNOWN THE REAL PROPERTY AND ADDRESS OF THE PERSON NAMED IN COLUMN TO PERSON NAMED IN COLU	Unidentified	1833	The second secon	22.86%	Unidentified	1862	378	20.309


N.	fanatee Coun	ty			Republicans	3			Democrats	
Registered	Voted	Turnout		Registered	Voted	Turnout		Registered	Voted	Turnout
69375	18985	27.37%								
98034	33996	34.68%								
51115	5856	11.46%								
5588	966	15.50%								
224112	59703	26.64%								
149	26	17,45%	100+	71	18	25.35%	100+	60	5	8.339
3620	1302	35.97%	90-99	1829	766	42,88%	90-99	1312	438	33.389
15620	7219	46.22%	80-89	7832	4266	54.47%	80-89	5220	2313	44,315
33605	15623	45.49%	70-79	16491	8936	54.39%	70-79	30465	4987	47.653
46308	17454	37.69%	60-69	21128	9561	45.25%	60-69	14873	5838	39.259
40605	9926	24.45%	50-59	19391	5933	30.60%	50-59	12036	2957	24.579
29902	4169	13.94%	40-49	13029	2444	18.76%	40-49	8435	1148	13.619
25618	2275	8.88%	30-39	8920	1180	13.23%	30-39	8082	743	9.199
24389	1435	5.88%	20-29	7936	747	9.41%	20-29	7681	466	6.079
4206	274	6.51%	17-20	1407	143	10.31%	17-20	1211	90	7.439
186492	54228	29.08%	White	92023	32738	35.58%	White	49019	15420	31.469
14712	2731	18.56%	Stack	596	90	15.10%	Black	11908	2491	20,929
13141	1286	9.79%	Hispanic	2715	498	18.34%	Hispanic	5574	-	10.489
3668	424	11.56%	Unk/Other	730	169	23.15%	Unk/Other	1100	156	14.189
3154	431	13.67%	AP	1041	208	19.98%	AD	845	130	15.389
682	170	24.93%	LA	285	98	34.39%	IA.	205	47	22.991
2262	433	19.14%	Multi-Racial	644	195	30.28%	Multi-Racial	724	157	21.699
100407	26783	26.67%	Male	46838	16114	34.40%	Male	35159	7303	20.779
120221	32524	27.05%	Female	50340	17770	35.30%	Female	53949		21.439
3483	395	11.34%	Unidentified	8856	182	2.06%	Unidentified	1862	122	6.559

	Turnout				70	State Senate -	R		State S	enate - 0	County 1 - R		School Board 1		
Pct	Reg'd	Voted	Terriout	Holder .	Levine	Patterson	Plan	Strube	Alcock	Cirille	DiCiece	Moran	Mast	Ducker	
101	119	29	24.37%	1			.0	- 1	1,0	4		3		34	
103	2866	441	15.39%	23			22	.31	140	129		3 6	362		
105	6594	1636	24.81%	137	2			277	432	197	26		711		
106	2501	661	26.43%	80					87	62	17			253	
107	1594	417	26.16%	50		19	43 26	126	46		30			152	
109	2286	754	32.98%	47		- 80		160	343	70		0 100	204		
111	1043	176	16.87%	- 11		1 10	11	5	80	32 28	- 1	3 26 4 4	50 64	106	
113	526	160	30,42%	17	- 3	29			. 34			4 4	64	71	
115	5942	905	15.23%			- 46	26	34	384	256	- 6	1 7 7 8	277		
117	1248	270	21.63%	27		30	7 18	37	63	47	. 3	7 8	117		
119	2726	543	19.92%	57		48				93		1 130	258		
121	3259	1265	38.82%	128		366	105	177	343	163	20		491		
123	2367	328	13.86%	25		1	24	.41	87	70		S 57	340		
125	3757	863	22.97%	53		90		110	233	154	25		351		
127	7185	1736	24.16%	177	2		214	285	378	208	31		749		
129	1253	281	22,43%	27	- 0	4 21		32	80	54		6 5	120		
131	622	179	28.78%	28	- 13	11		34	. 32			3 43	8	71	
133	5817	1611	27,69%	28	2			375	220	142	40			729	
135	1155	400	34.63%	46		40		125	38	34	38				
201	4171	2067	49.56%	179	6	230	134		346	140	27		639		
203	1738	647	37.23%	65		101	62	70	171	80 29	- 1	1 168	182		
205	650		32,31%	15		21	7	42	.60	29	- 2	6 5	66	133	
207	587	94	16.01%	-					37	20		5	36		
209	4274	1290	30.18N	- 2	1	211	111	117	376	155	18		435		
211	1549	411	26.53%	- 33		90	38			41		7 10	154		
213	1115	454	40.72%	- 46		90	47			28		3 131	172		
215	3974	834	20.99%	70	1		62		219	153	30		324		
217	1280	292	22.81%				32		58		- 4		118		
219	4879	1428	29.27%	155	20			235	330	195	25		661		
221	7976	1562	19.58%	131	2			363	283	231	28			718	
223	1849	607	32.83%	74		105	62			57		3 333	241		
225	1293	315	34.36%	21			23		306	40		8 70	90		
227	3206	823	25.67%	64		-	80		195	125	12		348		
229	3421	851	24.88%	85				152	177	101	2.5		400	361	
231	7978		28.78%	296	2.		234		722	276	44		978		
233	7712	2012	26.09%	700	31			_		238	46		901		
301	690		37.54%	80		-	9					6 5	106	121	
303	30			0			0		0			0	1		
305	3287		30.64%	389		381	65				. 19		404		
307	5196		29.62%	-331	2		91	206			33		723		
309	3405	634	18.62N			40			87		11				
311	7228	2453	20.10%	380	33	251	89	281	206	232	24	3 412	648	-644	


313	9877	1805	18,27%	265	41	100	85		245	269	296	516	863	772
315	1406	306	23.76%	56	50	- 44	17	42	43	37	67	91	140	138
317	2492	491	19.70%	72	12	28	25	89	56 24	94	67 79	126	223	224
319	758	201	26.52%	- 16	2	14	1	41	24	26	23	60	93	. 84
321	3061	883	28.85%	173	36	129	55	138	187	80	180	269	420	84 356
323	1201	259	21.57%	40	6	53.	28	32	31	34	45	99	114	119
325	853	87	10.20%	21	2	10	5	16	13	6	19	27	44	119 36
327	4146	1191	28.73%	182	22	160	102	165	143	171	205	375	.582	517
329	3033	655	21.60%	90	15	63	39 49	106	91	118	95	194 256	299	305
331	5071	952	18.77%	132	26	93	49	253	146	137	343	256	445	436
333	677	226	33.38%	49	-4	200	16	30	32	23	55	73	95	106
335	1181	288	24.39%	45	2	465	17	24	-40	58	36	54	116	120
337	865	257	29.71%	34	3	36	18	28	48	46	33	73	120	118
333	3253	701	21.55%	92	20	57	46	187	108	137	100	170	292	337
341	564	197	34.93%	26	- 4	31	8	3.0	39	40	29	42	79	100
401	462	139	30.09%	19	. 0	-84	. 6	30	30	- 3	28	42	46	65
403	1178	343	28.95%	.00	0	65	26	34	88	39	47	88	120	176
405	5663	1574	27.79%	186	22	257	179	23-4	307	211	245	502	650	822
407	4831	1066	22.07%	3.35	30	123	95	151	226	173	166	289	449	540
409	4923	1212	24.62%	367	16	133	125	217	266	153	212	370	524	604
413	4001	3065	26.62%	129	15	233	80	147	235	95	186	336	470	484
413	6088	1543	25.34%	212	26	180	143	1212	347	246	271	293	623	783
415	5133	1723	33.57%	249	23	224	171	263	332	219	370	AGR	732	831
417	7820	2574	32.92%	392	29	100	250	322	506	329	498	6740	1022	1257
419	1195	324	27.11%	57	2	52	38 27	73	45	20	66 71	131	548	143
421	1377	421	30,57%	54	2	71		60	- 86	46		119	158	218
423	4699	1381	29.39%	-340	29	231	127	148	342	175	246	326	471	759
425	1916	507	26,46%	22	-4	57	56	73	366	58	305	131	214	230
427	80	21	26.25%		0	- 3	0.3	-4	0	1	7		10	. 7
429 - 0	2195	661	30.11%	225	12	64	65 43	104	234	69	117	194	286	291
429 - 1	1420	402	28.31%	65	3	- 46		- 69	-49	44	76	145	180	163
431	3002	980	32.64%	216	12	1988	63	162	3.45	44 60	229	331	480	402
433	794	234	26.95%	34	2	- 65	17	23	35	38	28	61	93	104
435	1710	510	29.82N	100	. 8	83	18	106	67	34 17 29	102	169	221	204
437	763	168	22.02%	41.	2	44	19	19	20	17	30 65	58	79	71 144
501 - 0	1295	360	27.80%	9,6	5	50	27	- 66	60			142	177	144
501-1	3480	1132	32.53%	204	8	141	81	197	209	103	212 26 88	210	484	513
509	458	119	25.98%	31	.0	25	. 9	13	20	6	26	40	60	43
505	1806	526	29.13%	30	5	87	40	113	78	37		206 214	262	218
507	3686	937	25,42%	386	- 8	137	48 24	191	555	104	167	314	440	198
509	1482	322	21.79%	41	3	46	24	45	67	43	51	85	155	143
511	3050	907	29.74%	162	11	461	45	114	3.85	85 35 66	154	253	-407	409
513	765	223	29.15%	AT	1	74	12	14	- 54	35	37	48	80	119
515	1635	436	26.67%	333	5	42	11	35	a a	64	79	120	199	185

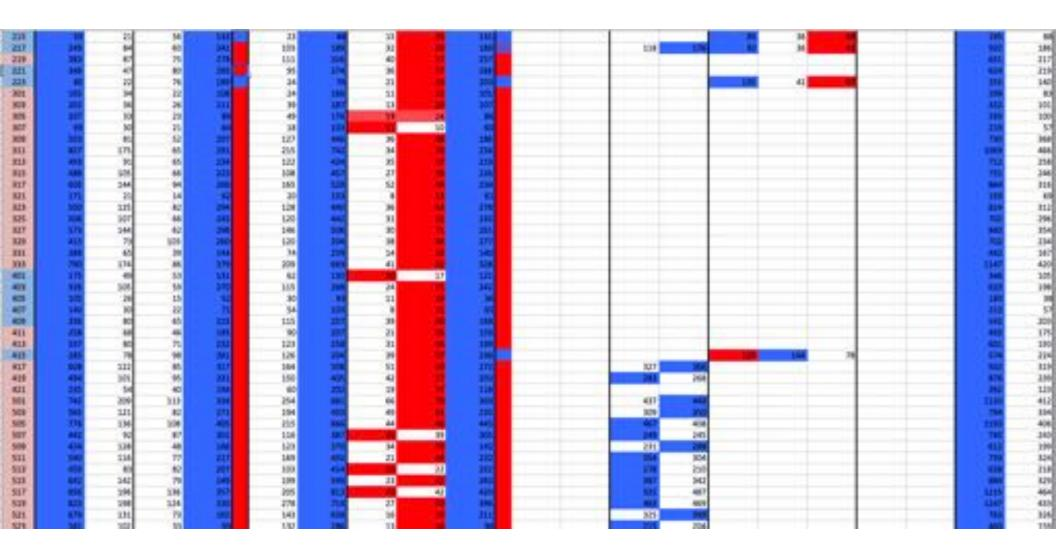
517	3011	837	27.80%	178	13	114	46	(33)	582	105	140	7984	354	809
519	2565	722	28.15%	103	4	118	47	99	158	80	504	201	296	-
521	1139	343	30.11%	200	3	45	25	4.0	60	80 56 63	104 57 41	10	158	144
523	1274	307	24.10%	64	5	- 91	19	27	100	63	41	-	123	144
525	2791	895	32,77%	182	6	127	30	100	153	65	151	257	406	349
527	5434	1309	24.09%	189	23	190	38 82	206	206		263	174	690	556
529	4093	875	21.38%	15.5	15	71	90	155	549	206 134	175	374 229	A02	394
533	1262	284	22.50%	100		36	33	54	36	41 70	56	84	136	124
533	2875	583	20.28%	107	7	58	90 22 37	77	107	95	89	165	267	260
535	7544	2397	31,77%	400	28	368	115	170	408	354	488	622	1008	1167
537	5141	1064	20.70%	262	14	114	51	167	177	174	194	278	492	459
539	3147	892	28.34%	. 165	14	392	54	109	159	126	174	232	402	380
541	1982	532	26.84%	124	7	70		100	100	47	114	185	252	211
543	1499	381	25.42%	56		74	41 30	-23	100	43	71	135	176	157
545	4819	1261	26.17%	171	2 24	249	84	199	267	151	239	200	375	532
Totali	294199	76719	26.08%	10598	1082	10132	6181	11768	14905	10002	13708	21383	32678	16003
111			C-6	11,107	17	89		109	79	60				
			C-7	100	10	77	36 13 7 11 5 27 28 7 22 18	133	76	- 22				
			C-8	29	2	38	7	40	24	33 24				
			C-9	50	10	33	11	- 68	.36	24				
			C-30	26	9 13	18	. 5	31	29	28				
			C-11	100	13	37	27	109	46					
			C-15	75	14	55	28	109	46 58 31 79	52 85 42				
			C16		4	16	7	30	31	.42				
			C-17	52	17	65 32	22	155		80				
			C-18	44	- 4	32	18	.83	51	46				
			C-30	46	11 5	32 31			49	45				
			C-21	52	5	31	8	36	41	60				
			C-22	75	23	- 66	26 11	987	110	120				
			C-53	- 47		11	11	28	57	18				
			C-24	33	14	47	21 13 2 43 20 11	92	54	49				
			C-25	43	11	- 30	13	85	68	.26				
			C-26	- 30	16	24	2	33	27	20 90				
			C-27		14	104	43	139	153	90				
			C-33	59	6	42	20	41	39	28				
			C-38	49	- 4			- 58	777	70				
			C-39	55	. 9	- 40,	17	104	. 15	77				
			C-43		14	64	14	333	89	111				
			C-44		27	116	37	278	97	113				
			C-45		9	54	17	133	96	92				
			C-47		28	169	71	337	178	176				
			C-52		29	72	30 11 13	132	83	100				
			C-53		17	34	11	58	38	33				
			C-54	50	10	- 0	13	- 94	- 12	40				

C-55	114	14	96	36	153	77	57
C-57	34	3	44	9	47	11	6
C-58	79	20	74	23	128	71	72
C-61	67	10	39	25	76	39	36
C-76	12	6	15	2	26	19	14
C-77	146	24	96	46	214	84	184
C-78	19	4	16	4	18	0	0
C-80	51	7	49	13	82	60	46
100000000000000000000000000000000000000	2403	442	2058	712	3614	2213	2251
	12996	1524	12190	6893	15382	17118	12253



が、が、					274	180	74		-		- 1			275	26	THE REAL PROPERTY.	179
365					274 64 64 64 65 66 66 66 66 66 66 66 66 66 66 66 66	318		- 1	100					34	26	500	579 711 577 42 389 389 389 381 381 481 382 383 383 383 383 383 383 383 383 383
363		_			64	146	74				_	_		- 5	57	905	97
200					- 1	- 10	16	-	- 66		-			- 60	13	- 22	144
123		_			71	700		_	- 50		_	_		- 10	- 12	-	42
1 105		_			12	- 6					_			-	199	- 3	36
165					165	400	61		10 10 10 10 10 10 10 40					2000	123 97 164 23 43	- 10	299
109					61	219	45 34 36		3117					100	97	456	169
100					125	280	36		200						144	798	204
100		_				207			- 15		_			- 24	- 11	185	51
305		_			36	- 12	_		- 10		_				43	- 85	80
100		_			200	100	- 3		- 40		-	_		48	-	- 2	140
語 語 語 編					21	-	30		-		_			- 44	80	- 12	46
Camp	- 14	16	7	-	246		100	1								-	30
1.403	185	23	45		24	2307				40	100					186	77
405	318	154	128	464	304	340	40	100	407	304	509					1186	362
407	406	89 100 90 108	25 128 90 94 81 137 235	300	121	360		44	313	400 900 944 989 275 975 975 400	850					288	238
100	104	100	94	100	130	-	27		100	341	311	_			_		250
450 450	225	100	- 1	45	129		- 27	-	- 100	389	400	_			_	100	290
ACT		100	101	400	184	-	57	675	- 311	211	- 22					11/1	450
407	400	109	205	100	288	1200		63	340	430	641					100	662
T. 408			100		44	270	7		- 894					100	22	200	71
D 400.1	186	38	87	100	50	350		13 54	100	86	396					294	107
400	100	507	82 20	ARK	14	320		54	422	86 341 68	100					1000	29%
425	200	342	39		41	200	18		10 10 10 10 10 10 10 10 10 10 10 10 10 1	40					_	- 19	1/0
400	-	- 44	34	_	- 64		_	0		-	-					- 25	100
事事事	_	- 21	-	_	- 01		-		- 10	139 80	100	_				- 20	1.01
F. 400					126	446	67							106	84	101	256
401					24	100			-					36	- 34	100	30
A06					59	260		-	38					34	. 35	166	154
400					26	- 10	-		- 27	700				- 44	3.0	108	37
405 407 503 - 0 503 - 1 500 507 507 508 511	100	310	- 85	-	45	100			- 20	225	525					100	109
A 400		-			134		- 31		700	225	-			_		196	294
+ 305				- 11	67	- 1	100							244	- 1	100	126
7.500					130	320	43	-	100					199	90	100	123
1 500					44	200		14	199					- 0	41	100	71
580						266	21	100	200					181	31	N/A	150
100					36	160								182	26	186	8 186 123 124 125 126 126 126 126 126 126 126 126 126 126
805					57	2346			110					100	5.0	100	95





525	81	33	6	20	32	73	1	7	17	50	57					94	50
527	185	62	28	64	65	154	14	20	52	131	108		2			271	86
Total:	26783	6294	4176	13633	7922	23016	1851	2806	12989	8458	8807	895	510	639		40699	15225

		Turnout		Property App	raiser	County 1				School	Board 1	School Board 3			
Pct	Rog'd	_	Turnout		Hackney	Holmes	Reagan	Trace	Bailey	Messenger		Vitz	Congley	Miner	Servia
101	5249		30.77%		765	343			394	336		303			
103	955		33.41%	54	1335	112			100	- 9	54				23 313
107	1570	391	24.90%	60	362	1/08			67		117	83			310
111	1306	369	28.25%	51	208	109			- 14	80		64			73 101
117	3972	1024	25.78%	160	363	393			351						
119	1567	498	31,78%	93	190	134			90		323	110			
121	4440	1267	28.54%	213	472	324			261		274	270	186		
123	3690	880	23.85%	150	312	248			183	704	192		108		B 100
125	2132	628	29.46%	346	138	178	255	177	77			133			12 214
127	5390	1614	29.94%	259	623	395			284			345			
129	1242	459	36.96N	63	214	104			75		99		- 6		78 151
131	3740	885	23.66%	135	282	286	285		133		383	148	137		350
133	863	299	34.65%		342			84					51		107
135	4732	1314	27.77%	260	558	321		344				311	156		
137	3779	1016	26.89%	192	448	230		324			200		124		13 363
139	5989	1727	28,84%	336	724	445			337	460	178	359			22 815
141	583	160	27.44%	32	74	. 12			31			. 34	30		TE 42
201	1976	526	26.62%	98	167	3815	4148	5402	100			103			3 (19)
203	1220	294	24,10%	61	386	1			55	11		- 40	50	1	25
205	1206	7 252	20.90%						140	13	19	- 75	31		6 3 – 6
207	2476	519	20.96%	99	157				193						183
209	1971	416	21.11%	27	- 00				218				- 46		130
233	3894	495	27.29%	87	250				116	120	. 96	99			36 341
213	4743	745	15.71%	89	160				195	163			90	1	12 247
225	2134	404	18.93%	28	300				112	66			10		19 2.15
217	3348	727	21.71%	94	232				152		388	231	71		40 266
219	3186	949	29.79%	118	342				211		181		113		375
221	3692	908	24.59%	116	265				194		194		119		45 333
223	2704	434	15.68%	38	(45				184			300	- 60	- 2	
301	1174	415	35.35%	61	129				58				40		
303	1396	452	32.58%	52	3,60				74 60		75		45		
305	1449	424	29.26%	59	160				60	- 24	82	94 50	4		130
307	747	285	38.15%	31	9	1			51			50			6 8 (1)
309	2001	1197	58,94%	542	353				131			201	168		190
303	4823	1630	33.80%	202	798				300			381	247		6 310
333	3090	1038	12.53%	163	388				147		206		131		
315	3691	1043	28.26%	162	999				166		210		115		
317	4097	1262	30.80%	140	603				261		263		195		
321	588	303	51,53%	57	339				51		53		35		15 81
323	4358	1196	27,44%	178	425				218		239		141		
325	3289	1066	32.41%	155	434	1			207	264	288	213	137		331

327	4863	1246	25.62%	186	313			25	8	129	257	371	157	815	361
329	4533 "	1005	22.17%	128	335			16		268	213	311	133	AAS	
331	2247	645	28.70%	76	264	-		- 1		184	125	166	89	274	
333	5460	1661	30.42%	203	264 730			5 27	3	438	377	190	202	842	
401	3340	466	13.95%	69	145			10		128	115	95	69	215	1001
403	3750	876	23.36%	103	352			14	0	258	183	116	118	367	
405	766	237	30.94%	36 64	84	7		2	8	65	57	51	27	336	
407	3016	290	28.54%	64	92	-			5	100	-49	84	46	106	
409	3223	801	24.85%	114	292	1		10	5	251	192	164	27 46 117	415	253
411	3151	670	21.26%	114	193			15	4	182	157	360	117	295	
413	3624	842	23.23%	139	265	-		15	5	225	165	201	96	354	
415	5062	837	16.53%	121	223	4		1.0		227	162	176	132	368	
417	5329	1322	24.81%	188	501			21		126	301	345	198	555	
415	4183	1208	28.88%	169	368	County 5		15	5	20	228	329	192	424	424
421	2283	544	23.83%	75			Grant	10	0	127	328	141	72	267	168
501	6511	1663	25.54%	304	589	669	749	28	9	423	327	390	242	683	
503	4501	1237	27.48%	235	413	580	510	16		294	261	357	201	508	
505	4882	1741	35.66%	281	536 314	624	619	18	5	164	328	522	247		639
507	4109	1078	26.24%	165	354	450	429	15	9	250	191	348	152	368	385
509	3493	878	25.14%	135	385	433	341	15		224	189	186	105	390	
511	3884	1177	30.30%	212	431	647	401	15	3	247	253	324	177	422	418
513	2789	947	33.95%	142	918	377	379	10		16.0	153	282	161	376	283
515	4356	1323	30.37%	212	500	564	577	22 22	1 3	100	245	346	209	456	474
517	5850	1830	31.28%	325	588 623	841	752	22	0 3		357	477	332		590
519	7664	1840	24,01%	307	623	857	722	24	8 3	44.5	311	496	332		679
521	3335	1233	36.97%	220	464	557	494	13		144	213	332	241		263
523	2723	664	24.38%	164	258	285	311		8	195	113	151	129	244	20.6
525	656	156	23.78%	41	65	78	63	3		41	27	31	29 51	63	
527	1863	390	20.99%	. 75	160	196	146	4	8	108	73	8.0		175	
Total:	221949	60223	27.13%	9299	21776	7358	6493	1063	138	CODE	12316	34404	8626	25194	